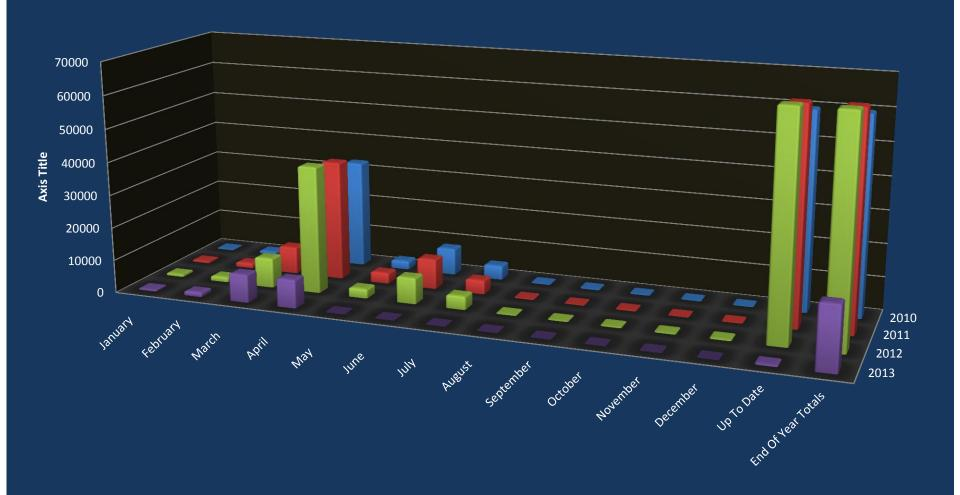


## PUERTO RICO DEPARTMENT OF STATE

CORPORATIONS DASHBOARD 4/9/2014

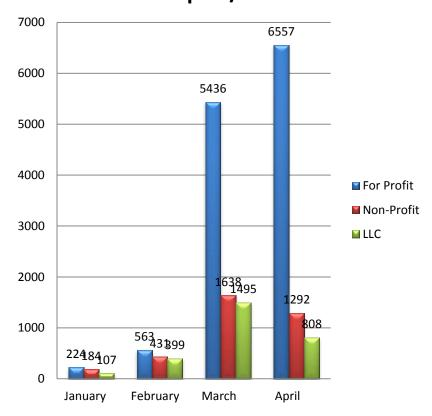
## 2013 Annual Report / Annual Dues



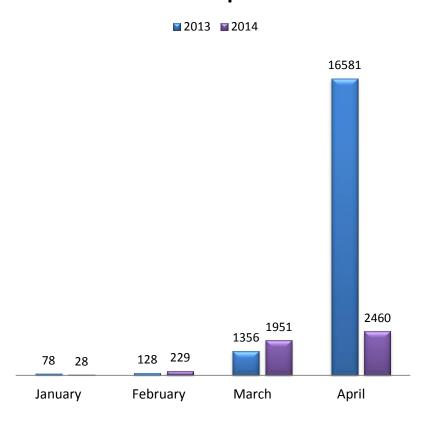
	January	February	March	April	May	June	July	August	\$eptember	October	November	December	Up To Date	End Of Year Totals
		1					1				i e		Date	Teal Totals
<b>≥</b> 2013	515	1393	8569	8657	0	0	1	0	4	1	0	5	515	19145
<b>≥</b> 2012	797	1522	9101	38759	2887	7954	4108	295	273	305	331	390	66722	66722
<b>■</b> 2011	617	1499	8242	36555	3297	9193	4292	243	180	228	113	154	64613	64613
<b>≥</b> 2010	263	967	9557	32896	2608	8209	4306	236	256	200	171	137	59806	59806

# **Current Filing Season**

# 2013 Season - Annual Report/Due

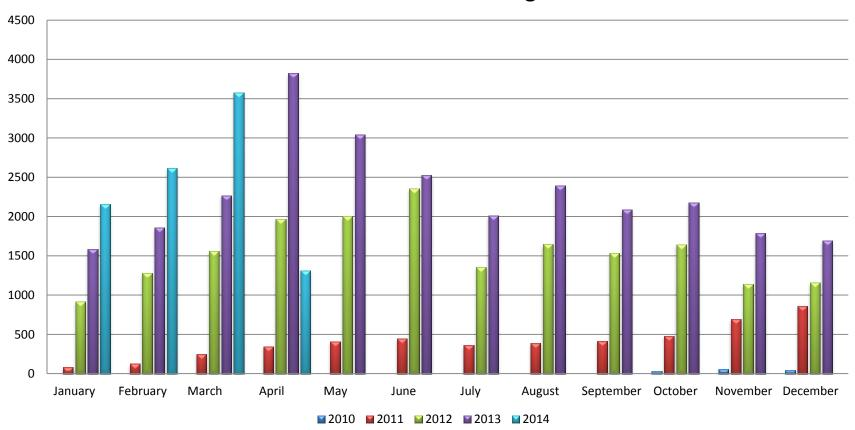


## First Extension (Prórrogas) Two-Years Comparison



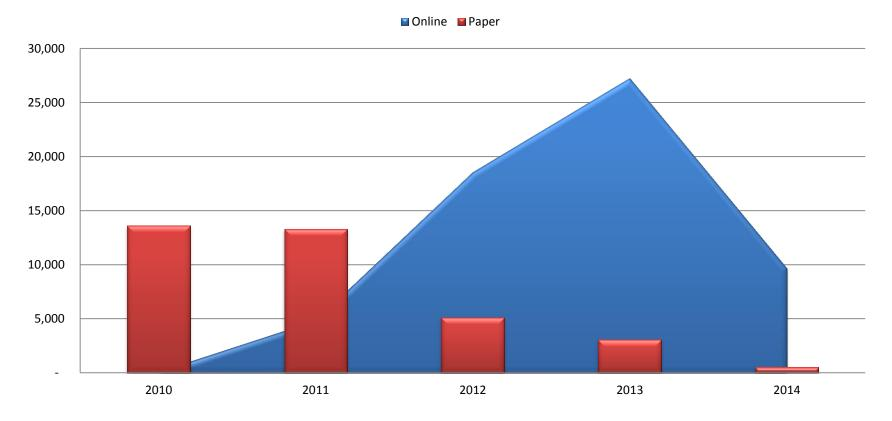
# Online Certificates of Good Standings Multi-Years Comparison

#### **Online Goodstanding**



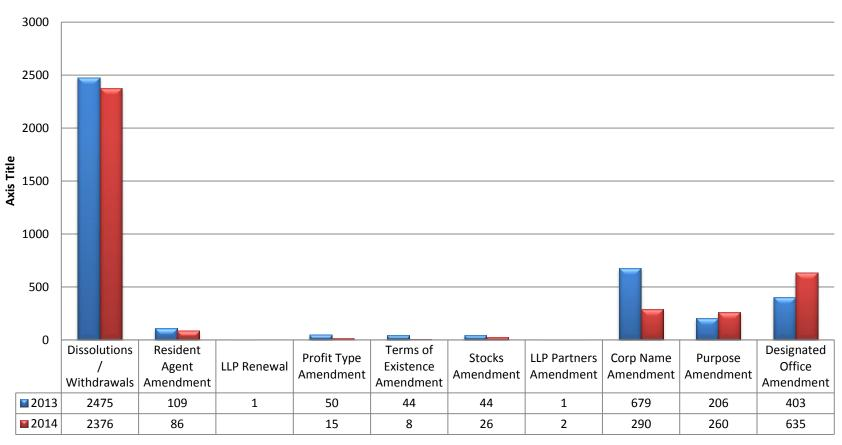
# Certificates of Good Standings Comparison

# **Goodstanding Certificates Online vs Paper**

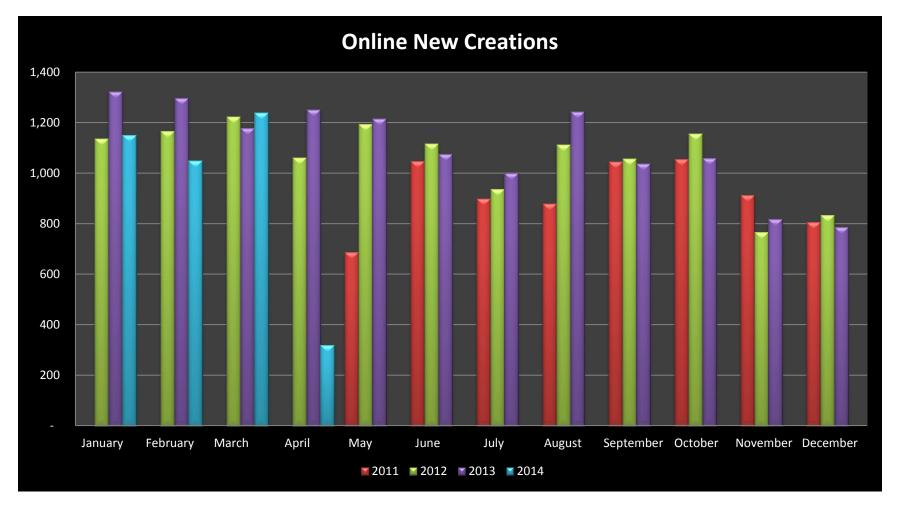


## **New Online Transactions**

#### **Additional Online Transactions**

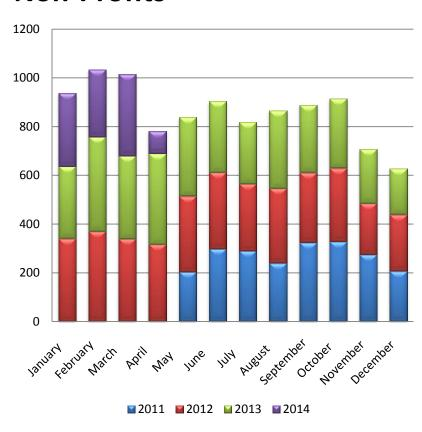


## Multi-Years\* Online New Creations Trend

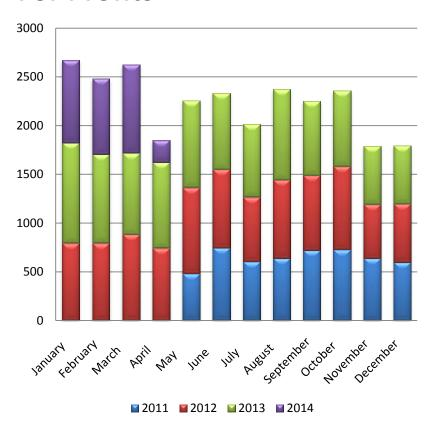


# Online New Creations by Type

## **Non-Profits**



### **For Profits**



# **New Creations Comparison**

#### **Online vs Paper New Creations**

